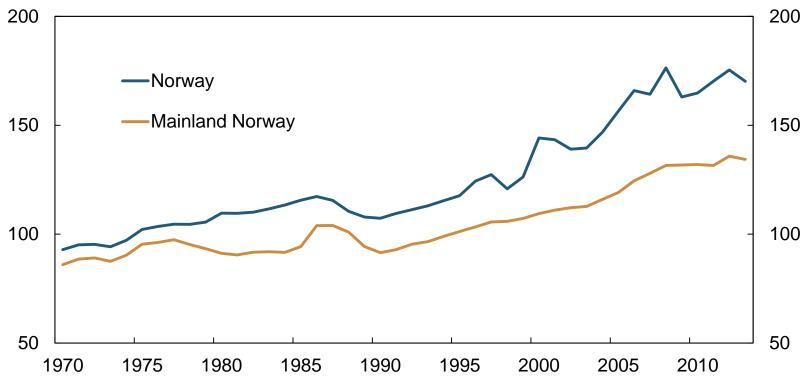
MANAGING NORWAY'S OIL WEALTH

GOVERNOR ØYSTEIN OLSEN 14 APRIL 2015



GDP per capita

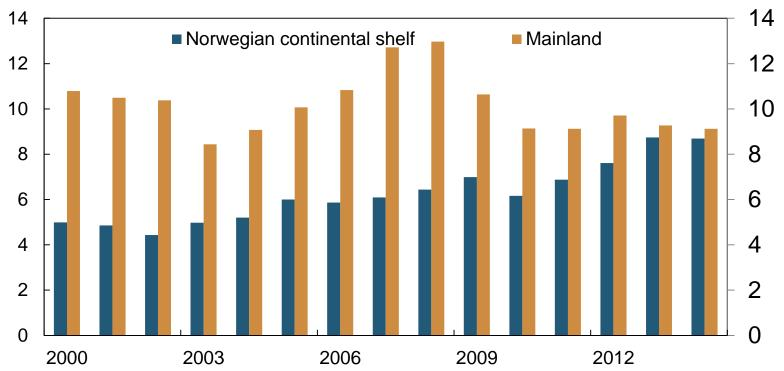
Relative to OECD. Index. OECD = 100



Sources: Statistics Norway, OECD and Norges Bank


Business investment

Percentage of GDP



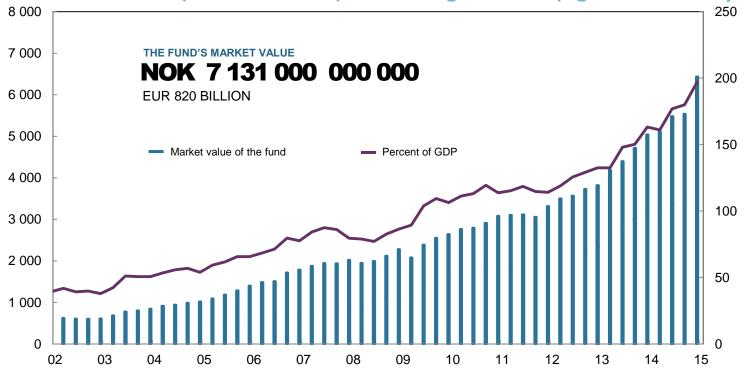
The fund mechanism

Petroleum revenues and return on investment

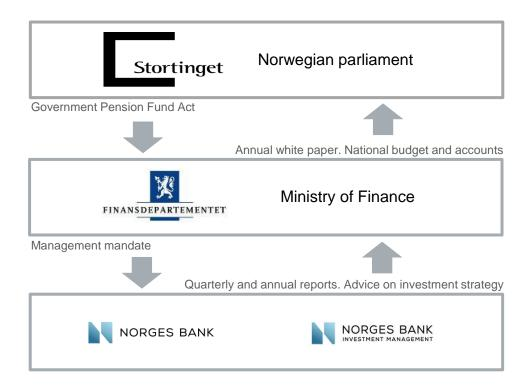


A large fund

In billions of NOK (left-hand scale). Percentage of GDP (right-hand scale)

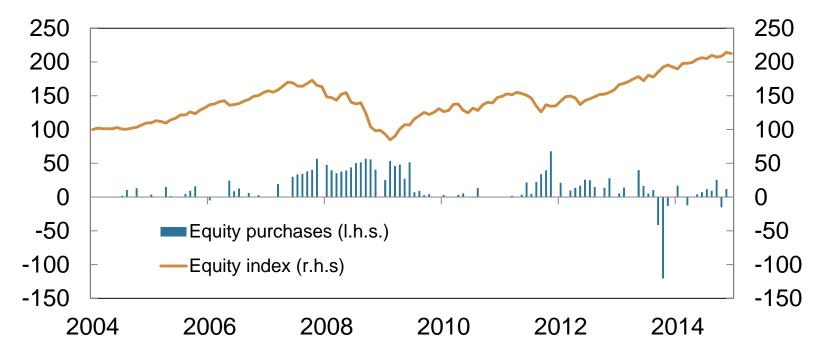


A fund owned by the Norwegian people Governance model



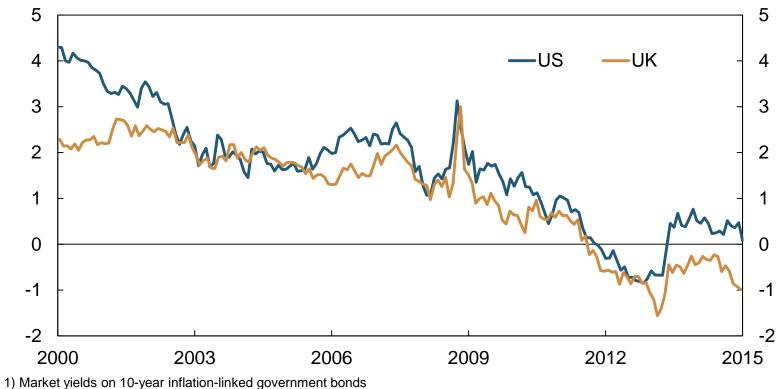
A countercyclical investor

Net monthly equity purchases, in billions of NOK and equity index, Jan. 2004 = 100



International real interest rates¹⁾

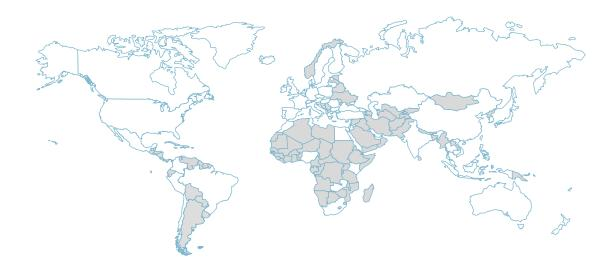
Percent



Source: Bloomberg

Global investments

75 countries and 47 currencies



39% EUROPE

39% NORTH AMERICA

17.5% ASIA AND OCEANIA

4.5% REST OF THE WORLD

External managers

4.1 % of the fund's assets



Responsible investment



- **JING** SET. **STANDARD**
- International standards
- Our expectations and principles
- Research into responsible investment

Responsible investment



- International standards
- Our expectations and principles
- Research into responsible investment



Responsible investment



 International standards

ĪU

5

STANDARD

- Our expectations and principles
- Research into responsible investment



Voting

R

COMPAN

- Dialogue with companies
- Engaging with boards

RISK MONITORING



- Monitoring risk
- Industry initiatives
- Focus areas
- Environmentrelated mandates
- Risk-based divestments

MANAGING NORWAY'S OIL WEALTH

GOVERNOR ØYSTEIN OLSEN 14 APRIL 2015

